

# **Modulating Vertical Boilers & Water Heaters**



Models 504 thru 2004 Category I with vertical vent

Models 503 thru 2003 Category IV Venting







The Hot Water Management Experts

# Category I\*-up to 85% efficiency Category IV-87% efficiency

### Raypak's Next Generation Modulating Boiler

Time-honored technologies unite with cutting-edge advancements in Raypak's new MVB<sup>®</sup> modulating vertical boiler. Never before has a vertical boiler provided both the installer and building owner such installation flexibility, ease-of-commissioning, reliability and long-term performance. Small space, not a problem. The MVB has the smallest installed footprint of any vertical boiler, only 5.4 square feet. Raypak's MVB is built with commercial-grade components and materials. From our steel channel base to our stainless steel flue wrapper, you can tell the MVB is built to last. It's easy to handle and install, but still user friendly to service. Our compact design fits through a 30" door opening making it the perfect choice for those hard to reach retrofit projects. Now is the perfect time to take a closer look at Raypak.

### Flexibility

Small diameter vents and industry-leading vent length allowances afford greater vent location options, thus reducing wasted space. Vent versatility is further enhanced by the self-tuning combustion system which compensates for unusual chimney and vent configurations.

**Category I\*** -CSA-certified 84% boiler and up to 85% water heater models available. Our category I solution is the perfect replacement for your retro-fit applications. This reduces the installed cost by using existing category I venting or chimney. Installation couldn't be easier; all connections are on the back of the unit. Start-up is a snap, it's as close to plug-n-play as a boiler can get.

**Category IV** -CSA-certified 87% efficiency at full fire–the highest possible for non-condensing boilers *(Up to 88.4% at part load!)* When the job requires high efficiency, our category IV solution meets your needs.

At the heart of every Raypak MVB is a unique integral evaporator system - the first defense against harmful condensation. Raypak's evaporator system collects and re-evaporates condensate which may form during initial start-up or brief periods of cold-water operation, eliminating the need for a boiler condensate drain. This saves you money on installation costs as well as the headache of dealing with multiple condensate drains.

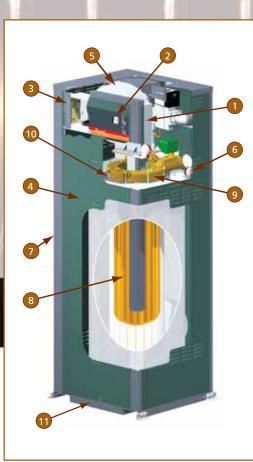
### **True Modulation**

Modulation is nothing new to Raypak, we have honed our gas modulation experience for over 50 years. The Raypak MVB will infinitely track the heating load precisely with it's built in TempTracker Mod control, eliminating costly overshooting. Utilizing the latest European technology for the blower-gas valve package, the optimum fuel-air ratio is maintained throughout the entire range of the load-tracking operation. Our smooth 4:1 turndown (503 thru 2003) ensures efficiency is maintained through out the firing rate and actually increases during part load, right when you want it! The MVB automatically selftunes to accommodate the widest range of gas supply pressures. The high quality integrated blower-gas valve is self-correcting and allows smooth operation with fluctuating gas supply pressures. The Raypak MVB is cutting edge technology with atmospheric simplicity.

### **Key Features**

- 12 models from 500,000 to 2,000,000 BTUH
- Up to 85% efficiency (Cat. I\*);
- Up to 88.4% efficiency (Cat. IV)
- No boiler condensate drain required (proprietary design)
- Lowest minimum required inlet water temperature (120F)
- Modulating gas valve and burner, up to 4:1 (503 thru 2003) turndown
- Engineered with precisely matched system components
- Smallest installed footprint (5.4 square feet) design fits tight spaces and easily replaces larger boilers
- Advanced diagnostics and easy component access make service simple
- All models indoor/outdoor certified
- · Complete cabinet protects all controls and wiring
- Meets all current Low NOx regulations, including the new 2010 SCAQMD revisions
- Suitable for altitudes up to 10,000 ft. (derate above 5,000 ft.)
- With all copper and optional bronze waterways, the MVB is available in boiler and water heater configurations






#### 1. Control Panel

Fully enclosed controls and wiring protect against damage or vandalism. Cabinet design affords easy access to controls for installation and service.

#### 2. Temp-Tracker Mod Control

This factory-mounted multi-function control delivers precise load-tracking with selectable mode displays that are easy to access and read.



State of the art European combustion technology

3. Universal Diagnostics Board 12 LEDs monitor up to 22 safety circuits and store up to 256 fault codes.

#### 4. Weather-Proof Jacket

Heavy gauge galvanized steel with a UV-resistant Polytuf powder coat finish is impervious to weather and corrosion.

5. Combustion Air Fan Cast aluminum, non-sparking construction.

6. Vent Pressure Switch Monitors vent pressure and provides safe shut down if back pressure is excessive.

#### 7. Minimum Clearance Requirements

Only one inch of side clearance is required from combustible surfaces.

#### 8. Vertical Heat Exchanger

Cylindrical, multi-pass heat exchanger captures all radiant energy, eliminating the need for heavy refractory.

9. Rugged All-Bronze Headers The proven choice for all applications.

#### **10. Tube Sheet Construction**

Eliminates the repair & maintenance problems associated with rolled-tube construction. Easy, cost-effective component replacement.

#### 11. Viewing Port

Allows easy burner inspection.

## **Optional Equipment**

### **Cold Water Solutions**



Cold Water Start - For applications that require reliable protection against harmful condensation caused by frequent, extended, cold water start-ups. Raypak's Cold Water Start protection system utilizes a proportional threeway valve to bypass water from the boiler outlet to the inlet during start-up, when the sys-

tem return water temperature is below the minimum acceptable level. (See Cat. #1000.19)



**Cold Water Run** – For applications requiring constant condensation protection. Raypak's Cold Water Run system utilizes a variablespeed pump to inject just the right amount of water from the main system loop into the boiler to maintain the optimum inlet temperature. This approach allows the full capacity of the boiler to be utilized to meet the system load.

while at the same time continuously maintaining the optimum inlet water temperature to prevent condensation. (See Cat. #1000.19)

### **Multi Boiler Solutions**



Y-200 Boiler Sequencer – Provides additional functionality for multiple-boiler installations. Controls up to 8 MVB boilers with full PID logic. LonMark® certified interface ensures seamless compatibility with LonWorks® Building Management Systems (BMS)

(See Cat. #5100.22)





TempTracker Mod+ – Controls up to 16 Raypak MVBs with P or PID logic. Automatic or manually selectable lead-lag boiler operation. TempTracker Mod+ monitors and displays supply water temperatures on all applications including outdoor temperature when outdoor reset mode is selected. (See Cat. # 5100.22)

### **Smallest Installed Footprint**

The MVB's compact design allows for easy installation in the most challenging equipment rooms. It's easy to handle and install, but still user friendly to service. The MVB has the smallest installed footprint of any vertical boiler, only 5.4 square feet. The MVB contains all of it's components to the inside of the cabinet, so there won't be any fans or valves hanging off the cabinet that need extra clearance. The compact design fits through a 30" door opening making it the perfect choice for those hard to reach retrofit projects.

	Model	Venting		Boilers		١	Water Heaters	5	Input
		Category †	Input	Output	Efficiency	Input	Output	Efficiency	Min.
	503	IV	500	435	87%	500	435	87%	125
	753	IV	750	653	87%	750	653	87%	188
	1003	IV	999	869	87%	999	869	87%	250
HO	1253	IV	1250	1088	87%	1250	1088	87%	312
MBTUH	1503	IV	1500	1305	87%	1500	1305	87%	375
2	1753	IV	1750	1523	87%	1750	1523	87%	438
	2003	IV	1999	1739	87%	1999	1739	87%	500
	504	*	500	420	84%	500	420	84%	357ª
	754	*	750	630	84%	750	630	84%	536ª
	1104	*	1100	924	84%	1045	888	85%	786ª
	1504	*	1500	1260	84%	1425	1211	85%	1071ª
	2004	*	1999	1679	84%	1900	1615	85%	1428ª

\*Category I with vertical vent, category III with horizontal venting and no extractor.

†Category IV requires sealed vent with condensate drain. Category I uses conventional B vent.

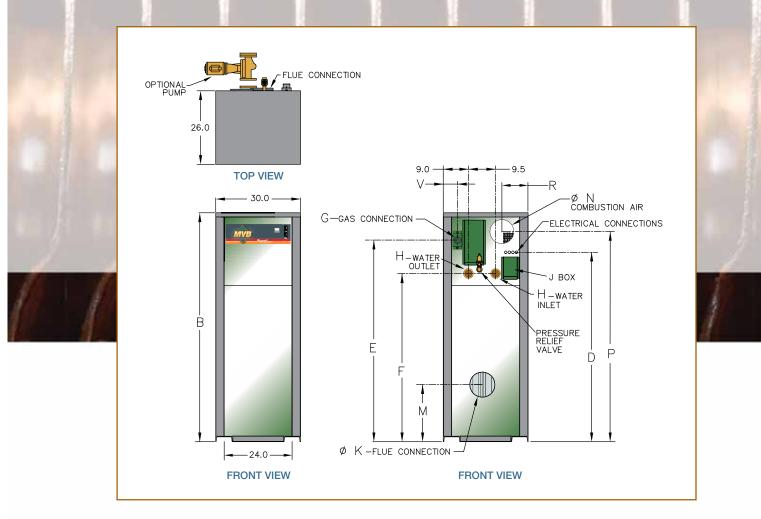
<sup>a</sup>Boilers only.

Note: Ratings are for natural or propane gas and for elevations up to 5,000 ft. above sea level. For higher elevations, consult the factory.

	Mo	dels						Dime	ensions	inche	es)						Operating	
	MVB Cat. I*	MVB Cat. IV	B Ht.	D	E	F	G <sup>†</sup> NPT	H NPT	K-Ø Cat. I*	K-Ø Cat. IV	M Cat I*	M Cat IV	N CA Ø	Р	R	V	Weight (Ibs.)	Amps <sup>‡</sup>
DATA	504	503	43	32	35	23-3/4	1	2	8	6	14-1/8	14-1/2	6	35	6	2	600	12
ALD	754	753	49	38	41	29-3/4	1	2	10	6	16	14-1/2	6	41	6	2	660	12
PHYSICAL	1104	1003	55	44	47	35-3/4	1-1/4	2-1/2	10	6	16	14-1/2	6	47	6	2	720	12
HH	1504	1253	61	50	53	41-3/4	1-1/4	2-1/2	12	8	18-1/8	17-3/4	8	53	6	2	780	12
		1503	67	56	59	47-3/4	1-1/4	2-1/2		8		17-3/4	8	59	6	2	840	12
	2004	1753	75	62	65	53-3/4	2	2-1/2	14	8	20-1/8	17-3/4	8	68	9	5	940	18
		2003	81	68	71	59-3/4	2	2-1/2		8		17-3/4	8	74	9	5	1000	18

\*Category I with vertical vent, category III with horizontal venting and no extractor. <sup>†</sup>NPT is for Natural Gas. For Propane, NPT= 1" for all water heater/boiler sizes. <sup>‡</sup>Current draw is for heater only. (Supply breaker must have a delayed trip.)







All components are contained inside the cabinet (except PRV), no external fans or valves to deal with.

		From Combustible Surfaces (min.)	For Service (recommended)
Floor*		0″	0″
Rear		12″	24″
Right Side		1″	1″
Left Side		1″	1″
Тор	Indoor	0″	10″
	Outdoor	Unobstructed	Unobstructed
Front		Open	24″
Vent Stack	Indoor	1″	1″
Vent Cap	Outdoor	12″	12″
	Sid Floor* Rear Right Side Left Side Top Front Vent Stack	Rear Right Side Left Side Top Indoor Outdoor Front Vent Stack Indoor	SideSurfaces (min.)Floor*0"Rear12"Right Side1"Left Side1"TopIndoor Outdoor0"OutdoorUnobstructedFrontOpenVent Stack1"

\*Do not install on carpeting Note: Local codes may require increased clearances

	MVB			Water F	lardness		
	Model	S	oft	Mec	dium	Ha	ard
	IVIOUCI	HP	Amps	HP	Amps	HP	Amps
	503/504	1/4	6	1/4	6	3/4	11
PUMP	753/754	1/4	6	1/2	7	3/4	11
PUI	1003/1104	1/4	6	1/2	7	1	14
	1253	1/2	7	1	14	1	14
	1503/1504	3/4	11	1	14	1	14
	1753	1	14	1-1/2	15	1-1/2	15
	2003/2004	1	14	1-1/2	15	1-1/2	15

Note: Current draw (Amps) is for pump only

Water hardness grains per gallon Soft = 0-4  $\bullet$  Medium = 5-15  $\bullet$  Hard = 16-25

### **Simple Serviceability**

Raypak's easy-to-understand user interface, including on-board diagnostics and LED operating status lights, tells the technician all he needs to know. All service/repair components are readily accessible from the front or side for maximum installation flexibility. To enhance serviceability, the control box is completely removable allowing total access.

Ignition control

Service diagnostic panel



**MVB** Control Panel

				Flow	Rates					Pressur	e Drops		
	MVB Model	Mi	inimum Flo	w	Ma	aximum Fl	ow	20	)°F	30	)°F	40	۴F
* × ∽	Woder	GPM	$\Delta$ P FT	ΔT °F	GPM	$\Delta P FT$	ΔT °F	GPM	$\Delta P FT$	GPM	$\Delta P FT$	GPM	$\Delta P FT$
E H E H	504	25	1.1	34	100	11.3	8	42	2.7	28	1.4	N/A	N/A
, KP EG	754	32	1.7	40	100	13.8	13	63	6.0	42	2.9	32	1.7
CAT	1104	46	4.1	40	113	18.6	16	92	13.3	62	6.7	46	4.1
0	1504	63	8.0	40	113	22.2	22	N/A	N/A	84	13.3	63	8.0
	2004	84	16.0	40	113	27.2	30	N/A	N/A	112	26.9	84	16.0

				Flow	Rates				Pressure	e Drops	
<sup>r</sup> SS	MVB Model	M	inimum Flo	w	Ma	aximum Fl	ow	20	)°F	30	)°F
<u></u> <sup>*</sup> ₩ <del>*</del>	Model	GPM	$\Delta P FT$	ΔT °F	GPM	$\Delta P FT$	ΔT °F	GPM	$\Delta$ P FT	GPM	$\Delta P FT$
TEGORY ER HEAT FYPE WH	504	50	2.8	17	100	11.3	8	N/A	N/A	28	1.4
EG R H	754	50	3.5	25	100	13.8	13	64	6.1	42	3.0
	1104	60	6.3	30	113	18.6	16	90	12.6	60	6.3
C MA	1504	82	12.6	30	113	22.2	22	N/A	N/A	82	12.6
	2004	109	25.5	30	113	27.2	29	N/A	N/A	109	25.5

**CATEGORY IV BOILERS** & WATER HEATERS (TYPE H & WH)

			Flov	v Rates					Pressu	ure Drops		
MVB Model	N	1inimum F	low	Ma	aximum Flo	wc	2	0°F	30	)°F	40	)°F
model	GPM	$\Delta P \;FT$	ΔT °F	GPM	$\Delta P FT$	ΔT °F	GPM	$\Delta P FT$	GPM	$\Delta P FT$	GPM	$\Delta P FT$
503	25†	1.1	35	100	11.3	9	43	2.8	29	1.4	N/A	N/A
753	33†	1.9	40	100	13.8	13	65	6.4	43	3.1	33	1.9
1003	43 <sup>‡</sup>	3.7	40	113	18.6	15	87	12.0	58	6.0	43	3.7
1253	54 <sup>‡</sup>	6.2	40	113	22.2	19	109	20.9	73	10.2	54	6.2
1503	65 <sup>‡</sup>	9.5	40	113	25.5	23	N/A	N/A	87	16.0	65	9.5
1753	76 <sup>‡</sup>	13.4	40	113	27.2	27	N/A	N/A	101	22.5	76	13.4
2003	87 <sup>‡</sup>	15.2	40	116	30.2	30	N/A	N/A	116	31.9	87	18.9
											Boiler	Only

\*Category I with vertical vent, category III with horizontal venting and no extractor. † Minimum flow 50GPM for WH hot water supply.

‡ Use 30° column as minimum flow for hot water supply.



### TempTracker Mod

Raypak's MVB comes standard with TempTracker Mod. This control can be used for space heating and hot water supply with six application-specific modes to meet various applications, including outdoor reset for heating systems. The control monitors and displays inlet and outlet temperatures on all applications as well as monitor outdoor temperature when an outdoor reset mode is selected. Only Raypak's TempTracker Mod allows for a user definable outdoor reset slope. Boiler adjustable limits prevent over cycling, saving energy and extending the life of the boiler. Your MVB is never down with a sensor failure thanks to Raypak's exclusive TempTracker software. It can operate with as little as one functioning sensor, keeping you up and running until service arrives.

- P or PID logic
- 4-20ma output
- Building management direct control
- LCD Display

 O-10VDC Setpoint/Direct Drive Input -Standard on MVB Cat. I -Coming soon on MVB Cat. IV

Cat. I*	MVB Input							Recov	ery Rates	(GPH)						
	mpar	10	20	30	40	50	60	70	80	90	100	110	120	130	140	150
	500	5,091	2,545	1,697	1,273	1,018	848	727	636	566	509	463	424	392	364	339
<b>0</b> 407	750	7,636	3,818	2,545	1,909	1,527	1,273	1,091	955	848	764	694	636	587	545	509
84%	1100	11,200	5,600	3,733	2,800	2,240	1,867	1,600	1,400	1,244	1,120	1,018	933	862	800	747
	1500	15,273	7,636	5,091	3,818	3,055	2,545	2,182	1,909	1,697	1,527	1,388	1,273	1,175	1,091	1018
	1999	20,353	10,177	6,784	5,088	4,071	3,392	2,908	2,544	2,261	2,035	1,850	1,850	1,566	1,454	1,357

Cat. I*	MVB Input							Recov	ery Rates	(GPH)						
	mpat	10	20	30	40	50	60	70	80	90	100	110	120	130	140	150
84%	500	5,091	2,545	1,697	1,273	1,018	848	727	636	566	509	463	424	392	364	339
84%	750	7,636	3,818	2,545	1,909	1,527	1,273	1,091	955	848	764	694	636	587	545	509
	1045	10,640	5,320	3,547	2,660	2,128	1,773	1,520	1,330	1,182	1,064	967	887	818	760	709
85%	1425	14,682	7,341	4,894	3,670	2,936	2,447	2,097	1,835	1,631	1,468	1,335	1,223	1,129	1,049	979
	1900	19,576	9,788	6,525	4,894	3,915	3,263	2,797	2,447	2,175	1,958	1,780	1,631	1,506	1,398	1,305

Cat. IV	MVB Input							Recov	ery Rates	(GPH)						
	input	10	20	30	40	50	60	70	80	90	100	110	120	130	140	150
	500	5,273	2,636	1,758	1,318	1,055	879	753	659	586	527	479	439	406	377	352
	750	7,909	3,955	2,636	1,977	1,582	1,318	1,130	989	879	791	719	659	608	565	527
	999	10,535	5,267	3,512	2,634	2,107	1,756	1,505	1,317	1,171	1,053	958	878	810	752	702
87%	1250	13,182	6,591	4,394	3,295	2,636	2,197	1,883	1,648	1,465	1,318	1,198	1,098	1,014	942	879
	1500	15,818	7,909	5,273	3,955	3,164	2,636	2,260	1,977	1,758	1,582	1,438	1,318	1,217	1,130	1,055
	1750	18,455	9,227	6,152	4,614	3,691	3,076	2,636	2,307	2,051	1,845	1,678	1,538	1,420	1,318	1,230
	1999	21,080	10,540	7,027	5,270	4,216	3,513	3,011	2,635	2,342	2,108	1,916	1,757	1,622	1,506	1,405



		Water Heaters (Type WH)	Boilers (Type H)
ASME, National Board Registered, 160 PSI	<ul><li>HLW Stamp</li><li>H Stamp</li></ul>	N/A	N/A
Heat Exchanger Tubes Bronze Headers Cast Iron Headers Pressure Relief Valve	Copper     Cupro Nickel		
Bronze Headers	Cupio Nickei	•	0
Cast Iron Headers		N/A	•
	• 60 PSI • 125 PSI	0	
Tomporatura & Drossura Cauga	• 125 PSI • 30, 45, 75, 150 PSI	Ō	0
Temperature & Pressure Gauge		•	•
Pump	120V, Single-Phase	0	0
Indoor/Outdoor Certified		•	•
Vent Terminal	Outdoor	0	0
Vent Terminal	Through-the-Wall	0	0
Fully-Enclosed Controls			
Combustible Floor Rated		•	•
120V Power Supply with 120V/24V Transformer		•	
On/Off Switch		•	
Programmable Pump Time Delay, Single-Phase	Included in TempTracker Mod Controller	•	
On/Off Switch Programmable Pump Time Delay, Single-Phase Terminal Block Connections	Enable / Disable     External Interlacks	•	
	<ul> <li>External Interlocks</li> <li>0-10 VDC Setpoint/Direct Drive Input (cat. I)</li> </ul>		
Status Display Lights (4)		•	•
12 Diagnostic Lights with 256-Event History Status Display Lights (4) Temperature Controller with 3 Water Sensors	• TempTracker Mod (up to 4:1 Turndown, cat. IV	/)	•
	Outdoor Reset Sensor	N/A	0
Multiple Boiler Controller	<ul> <li>TempTracker Mod+, up to 16 boilers</li> <li>Y-200, up to 40 boilers (LonWorks optional)</li> </ul>	0	0
Hot Surface Ignition System	1-try (standard on cat. IV)	0	0
	3-try (standard on cat. I)	•	•
High/Low Gas Pressure Switches		<u> </u>	0
Blocked Vent and Air Pressure Switches	Manual Deast Fixed	•	•
High Limit Switch	<ul><li>Manual Reset, Fixed</li><li>Manual Reset, Adjustable</li></ul>		
	Automatic Reset, Adjustable	Õ	Õ
Low Water Cut-Off, 24V	<ul> <li>With Manual Reset and Test Buttons</li> </ul>	0	0
Flow Switch		•	•
Modulating Combination Gas Valve			
Combustion Air Blower		•	
TruSeal Direct-Vent Ready			
Additional Safety Valve	<ul><li>Motorized (externally mounted)</li><li>Solenoid (externally mounted)</li></ul>	0	0
CSA-Certified Efficiency	<ul> <li>Cat. IV - 87% at Full Fire</li> <li>Cat. I - 84% to 85% (see MBTUH table)</li> </ul>	•	•
Air Filter		0	0
Alarm System CSD-1 / GE GAP Control System		0	0
CSD-1 / GE GAP Control System		0	0
Low NOx	Meets all current requirements		
Cold Water Start	Prevents internal condensation on start-up	0	0
Cold Water Run	Prevents condensation in continuous low-temp oper	ration 🔘	0

(H) 🕅 🎯 🐵 🛞 Raypak, Inc. • 2151 Eastman Avenue, Oxnard, CA 93030 • phone: (805) 278-5300 • fax: (800) 872-8725 • www.raypak.com Cat. No. 3400.11E Effective 07-01-08 Replaces 11-1-07